Integrated Software Platform for Fleet Data Analysis, Enhanced Diagnostics, and Safe Transition to Prognostics for Helicopter Component CBM

Romano Patrick[†], Matthew J. Smith[†], Carl S. Byington[†], George J. Vachtsevanos^{*}, Kwok Tom[‡], and Canh Ly[‡]

† Impact Technologies, LLC., 200 Canal View Blvd., Rochester, NY 14623. {romano.patrick, matthew.smith, carl.byington}@impact-tek.com

* Georgia Institute of Technology, Electrical and Computer Engineering, Atlanta, GA 30332-0250. gjv@ece.gatech.edu

‡U.S. Army Research Laboratory, AMSRD-ARL-SE-RE, 2800 Powdermill Rd, Adelphi, MD 20783-1197 [kwok.tom, canh.ly]@us.army.mil

ABSTRACT

Although typical Health and Usage Monitoring Systems (HUMS) intend to support a transition from scheduled part replacements to performing maintenance upon evidence of need, they generally exhibit a limited ability to diagnose component faults early and accurately in complex systems such as a helicopter drive train. Consequently, the traditional approach to implementing Condition Based Maintenance (CBM) programs is slow, requires substantial amounts of human supervision (including case-by-case data analysis and results verification), and ultimately shuns prognostic activities. Causes of these limitations, which ultimately lead to an underrepresentation of prognostics in fielded CBM systems, include: (i) the sensitivity of sensors and condition indicators to signal noise and operating modes; (ii) use of empirical condition indicators not fully understood at the fleet-wide level; (iii) uncertainty in damage progression tracking; (iv) the inherent risk of condition prognosis; and (v) the lack diagnostic and prognostic validation with known fault cases.

To improve the performance of CBM systems and facilitate transition from scheduled maintenance to reliable implementation of diagnostics and prognostics, a team of developers from Impact Technologies, the U.S. Army Research Laboratory and the Georgia Institute of Technology, with support from the U.S. Army have been working over the past 2½ years to develop a methodology that is capable of addressing the challenges listed. This work has been a part of the Air Vehicle Diagnostics and Prognostics Improvement

Program (AVDPIP), a collaborative agreement to develop, test and evaluate modular software components that provide enhancements to diagnostic systems already in service, as well as add failure prognosis capabilities for critical Army aircraft components. This paper presents the integrated diagnostic enhancement and prognostic architecture, as well as the software suite developed under the collaborative program, and discusses how a hybrid and systematic approach to sensing, data processing, fault feature extraction, fault diagnosis, and parallel healthbased and usage-based failure prognosis can be used to improve the performance of a wide variety of HUMS and CBM activities in support of implementing prognostics. The software architecture contains generic components and algorithms building on model based and data driven methodologies that are applicable to a variety of critical components in complex systems such as those found in a helicopter drive train.

1. INTRODUCTION

In recent years, the U.S. Army has witnessed various helicopter component failures that are currently driving the need for improved health monitoring and fault prediction that will be implemented under the broader initiative for Condition Based Maintenance (CBM) of the U.S. Department of Defense, known as CBM+. Since some of the most effective methods for

^{*} This is an open-access article distributed under the terms of the Creative Commons Attribution 3.0 United States License, which permits unrestricted use, distribution, and reproduction in any medium, provided the original author and source are credited.

diagnosing faults in components involve the analysis of sensor signals and the derivation of condition indicators (Watson et al., 2007), existing hardware/software health monitoring systems and digital source collectors (DSC), such as VMEP/MSPU (Branhof et al., 2005) and IMD-HUMS/IVHMS (Dora et al., 2004), collect vibration and other pertinent flight regime data and attempt to detect a fault condition using condition or health indicators derived via data processing algorithms. However, there is room for improvement in two key general aspects: (1) developing supporting technologies to enhance fault detection performance and capabilities (Byington et al., 2007; Byington et al., 2008a), and (2) predicting the remaining life or proper maintenance times for worn or failing components with sufficient warning time.

To specifically address the improvement of fault detection and the implementation of failure prediction methods, the U.S. Army Research Laboratory, Impact Technologies, LLC, and the Georgia Institute of Technology have, for more than 30 months, worked collaboratively to develop, test and evaluate modular software components that provide enhancements to diagnostic systems already in service and add failure

prognosis capabilities for critical Army aircraft components. This work is being carried out as part of the three-year "Air Vehicle Diagnostic and Prognostic Improvement Program" (AVDPIP), and its ultimate goal is to allow the modular software components to complement existing Army Digital Source Collector (DSC) systems and provide the Army with tools to warn operators and field commanders of impending failure conditions and assist maintainers in optimizing aircraft repair, maintenance and overhaul practices. These developments support the goals of CBM+ to improve readiness, safety, and maintainability of assets.

The software modules developed intend to support the transition of vehicle component maintenance strategies from the current use of limits in the number of operational hours ("time before overhaul", or TBO definitions), which is a type of scheduled maintenance, towards condition-based maintenance. The developments of the AVDPIP program support two types of complementary prognostic activities, hereto referred as "usage based" and "health based" prognostics. The general characteristics of these two types of prognostics are summarized in Table 1, but more details are provided throughout this paper.

Table 1. Comparison of Preventive/Predictive Maintenance Strategies.

	Current TBO Practice	CBM Focus	AVDPIP A	Approach
Strategies ► Characteristics ▼	Life Limits	Timely Fault Detection	Usage Based Prognosis	Health Based Prognosis
Means of realization	Use of TBOs	Health Monitoring	Usage Monitoring + Wear/Life Model	Health Monitoring + Damage Model
Requirements	Design specifications + usage tracking	System observables + thresholding	Usage tracking + "Life consumption" model	Damage assessment+ progression model
Capabilities	Regular replacements regardless of condition	Hazardous condition detection	Wear tracking & mission-adjusted replacement logistics	Condition assessment (early detection) & life extension
Maintenance triggers / margin of response	Scheduled maintenance	Maintenance triggers with short or no time for planning	Planning triggers depending on usage of assets	Planning triggers depending on system condition
Risk/Reward for known fault mode	Short intervals can lower risk, but at high cost of maintenance	Reduces risk of life limiting approach through fault detection	Capable of tracking wear; reduces risk of life limiting approach when usage is intense	Capable of tracking condition and providing early warnings and possible life extension

Although typical Health and Usage Monitoring Systems (HUMS) also support the transition from scheduled part replacements to performing maintenance upon evidence of need, they generally exhibit a limited ability to diagnose component faults early and accurately in complex systems such as a helicopter drive train. Consequently, the traditional approach to performing Condition Based Maintenance (CBM) requires extensive human supervision (including

manual, case-by-case data analysis and results verification) and ultimately shuns prognostic activities.

This paper presents a methodology and corresponding software architecture to integrate the operations of sensor data validation and pre-processing, fault feature extraction, fault diagnosis, and parallel health-based and usage-based component condition prognosis. This development contains generic software components and

algorithms that build upon model based and data driven methodologies that are applicable to a variety of components in complex systems such as those found in a helicopter drive train. Integral operation of the methodology is demonstrated with the case study of a helicopter drive train bearing.

2. THE AVDPIP ARCHITECTURE

2.1 Motivation and purpose

CBM programs most commonly attempt to detect a fault condition in a component whose condition is monitoring. Condition monitoring techniques to collect vibration or other sensory data, as well as other pertinent flight regime information, to derive condition or health indicators and interpret or classify them via data processing algorithms. However, as suggested previously, it is not uncommon to find that early detection, fault diagnostic accuracy, and prognostic capability are inadequate in CBM systems. Causes of these limitations, which ultimately lead to an underrepresentation of prognostics in fielded CBM systems, include (Zakrajsek et al., 2006): (i) the sensitivity of sensors and condition indicators to signal noise, specific fault modes, and variations in environmental and operating conditions; (ii) the performance of diagnostic processes, which attempt to make a health assessment using condition indicators that, in many instances, are chosen empirically and without full understanding of their fleet-wide behavior; (iii) the uncertainties in damage or wear progression as well as in future usage, and the corresponding difficulty in implementing a reliable degradation tracking algorithm that reliably captures these uncertainties; (iv) the inherent risk of relying on an algorithm or prognostic system that attempts to predict how much longer a component can operate even if it is expected to fail; and (v) the lack of verified fault case studies with sufficient representative data as well as diagnostic and prognostic algorithm validation.

It is possible to increase the performance, accuracy and detection capabilities of typical CBM systems by utilizing adequate data preprocessing techniques, advanced condition indicator evaluation, and detection and diagnostic enhancement algorithms. Furthermore, it is also possible to safely implement prognostic health assessments with the integral use of (a) the aforementioned enhanced diagnostic processes, (b) appropriate component degradation models, (c) uncertainty representation algorithms, (d) usage, loading and operating conditions data, and (e) the use of available calibration and validation data sets possibly supplemented with seeded fault tests. We here understand prognostics to refer to the monitoring or

health assessment algorithms that are used *estimate the future condition* of a component and provide an indication of when it must be serviced or retired, thus implying that predictive capabilities are available.

To improve the performance of CBM diagnostic processes and facilitate reliable implementation of prognostics, the AVDPIP team has developed a methodology and a set of software components that are capable of addressing the five challenges listed earlier (i through v). We refer to this methodology as the "AVDPIP architecture" for the integrated operation of fleet data analysis, diagnostic enhancement, and safe implementation of prognostics.

2.2 Architectural components

The AVDPIP architecture was developed with the objective of maintaining modularity to allow for extensibility to a wide variety of systems and components, but still uses a systematic approach to integrate sensing, data processing, fault feature extraction, fault diagnosis, and failure prognosis, as illustrated in Figure 1.

2.3 Signal processing and CI/feature extraction

Data is retrieved from an available repository such as preexisting databases, a digital source collector (DSC), a HUMS system, a data acquisition system, etc. The AVDPIP architecture allows for two types of data to be used: (1) "raw" data from sensors (i.e., unprocessed signals), or (2) condition indicators (features) preprocessed from the raw data by preexisting (e.g., traditional) methods and systems. In the case that raw data is available for processing, advanced feature extraction techniques can be used to derive condition indicators with increased accuracy and more desirable behaviors. A variety of techniques can support this task, including signal noise removal (or data denoising, active noise cancelation, etc.), sensor validation (to remove corrupted or invalid signals), advanced demodulation and filtering, and analysis band selection optimization (Patrick et al., 2009), among others. On the other hand, if preexisting condition indicators are used, the architecture can proceed to directly use them in analysis and post processing tasks as described below.

2.4 Feature or condition indicator post-processing

After features or condition indicators are generated, the AVDPIP architecture calls for their processing and analysis to perform: (1) anomaly or fault detection, (2) fault isolation and/or mode classification (source and category), and (3) fault identification (severity assessment), as necessary. Data processing and signal

conditioning techniques can be used to provide diagnostic evidence for performing these three tasks. Some relevant supporting techniques include feature normalization and fusion, statistical analysis and optimal threshold setting, and the use of anomaly detection and diagnostic algorithms. Details about each of these varying techniques are discussed in this paper.

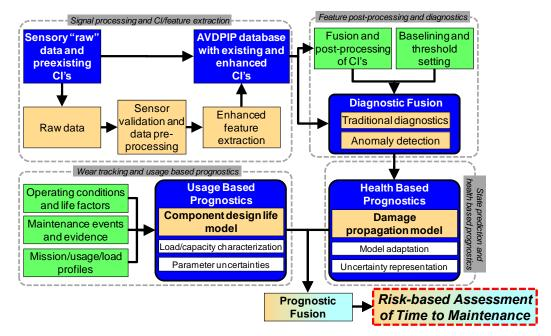


Figure 1: Block diagram of the AVDPIP architecture.

2.5 Diagnostics and prognostics

The processes listed above provide a means to improve the ability of diagnostic activities to detect early-stage faults and mitigate the adverse effects introduced by signal noise, difference in behaviors due to multiple fault modes, and variations in environmental and operating conditions (such as loads, speeds, flight regimes, etc.). Addressing these weaknesses is a key prerequisite for implementing effective prognostic algorithms. However, even if these techniques are proven successful at improving fault detectability and diagnostic performance, the realization of accurate prognostic health assessment is still challenging, and remains as an activity worth of care to minimize potential risks. One of the major risks of depending on a prognostic assessment for making maintenance decisions (as opposed to depending on diagnostics) is that, while a diagnosis will provide information of when the monitored system needs immediate maintenance because it has already reached a hazardous condition, a prognosis attempts to establish when the system will need such maintenance, potentially giving a false sense of near-term operational safety as a prediction places the maintenance event far into the future. To reduce this risk, the AVDPIP architecture combines two types of diagnostic assessment with two different approaches to prognostics. The operation, benefits and risks of these four techniques are as described in Table 2.

3. USAGE BASED PROGNOSTICS

The usage-based prognostics approach incorporates reliability data, life usage models and varying degrees of measured or proxy data to forecast durability of a component. The forecast is based on actual usage when such is known and a suitable representation (load and condition data series) is available. Incipient fault detection may not be available due to sensor or fault mode coverage limitations, but on the other hand, the usage based prognostic can make durability assessments even if no fault is detected. At the heart of the usage based prognostic algorithms of AVDPIP, we find the use of component life models that are used to determine the durability of vehicle components taking into account usage patterns and parameter uncertainties. The approach is illustrated in Figure 2. An example of use of this approach to estimate the durability of bearings is illustrated in Figure 3. It should be noted that, in line with the description of the general "usage based prognostics" approach, this algorithm is expected to be useful for anticipated types of faults. For example, in the case of a bearing, the model will be able to characterize specific degradation modes parameters, including fatigue wear, effects of variable

loading, effect of certain operating conditions in the form of life factors (typical in bearing lifing), etc. However, certain types of faults cannot be characterized by the usage-based approach proposed.

For example, faults that would make the usage-based prognosis inapplicable include manufacturing defects or anomalies, improper installation, inadequate maintenance or unaccounted-for operating conditions.

Table 2. Complementary diagnostic and prognostic strategies of the AVDPIP program

		Technique	Operation	Advantages	Limitations and risks
Diagnostics	ics	Traditional Diagnostics	Compares feature or CI values against pre- established thresholds indicative of hazardous conditions; the thresholds are derived from statistical studies of fleet wide behaviors and known cases of faults	modes that are known to be severe, frequent and	Useful only for a finite number of fault modes with well identified and sufficiently understood behaviors. Good correlation between specific condition indicators and each fault mode must be sufficiently well established; monitoring is applicable to predefined and highly repeatable operating conditions, or else the risk for false alarms increases considerably
	Diagnost	Anomaly Detection Diagnostics	Uses a model of the system under consideration and the observation of an "innovation" or "discrepancy" between the actual plant output and the model output, for all possible operating conditions, to detect an unanticipated fault	Provides greater "coverage" in terms of the number of fault modes that can be detected, isolated, and identified. Can in effect detect a fault as an "anomalous" or "extraneous" behavior in the system that should be given attention	Requires an accurate model of system behaviors and operating modes. Performance limited by model accuracy; fault mode coverage limited by model breadth or complexity. Requires a set of baseline (reference) conditions representative of healthy operating conditions that are difficult to define and bound adequately in the context of potential, not-fully-understood system anomalies. Inadequate "baselining" can lead to poor detection performance
	cs		Combines usage monitoring (load/stress tracking) with a wear or life model to estimate the rate at which a component degrades, accumulates damage or "consumes" its design life. A prognosis is based on remaining design life at any given time	Can track wear or degradation in parts and, by using planning triggers dependent upon usage of assets, can also offer support for replacement logistics that are "smarter" than scheduled maintenance programs. Reduces risk of life limiting approach when usage is intense	Does not take into account unanticipated faults. Most applicable for components that degrade as intended by design, although it can use "life factors" or adjustments for well-established and well-understood conditions leading to modified rates of degradation (outside of nominal). Requires an estimate of future system usage to provide an accurate prognosis or else a "worst-case-scenario" must be assumed for future system usage, potentially leading to excessively conservative results
\$	Prognostics	Health Based	Combines health monitoring (damage assessment via diagnostics) with a damage progression model to estimate the rate at which a faulted component continues to degrade	Capable of tracking a	Works only as a follow up to the detection of a fault or anomaly (i.e., requires a positive diagnosis of a fault or anomaly), which immediately implies that the prognosis is operating over a damaged component that is at risk of failing. Because planning actions are triggered depending on system condition, there is the risk that an error in the characterization of future damage progression can lead to (a) maintenance actions need to be rescheduled if the prognosis changes, or (b) a prognosis with a long lead time can lead to a false sense of safety

Figure 2. AVDPIP approach to model-based component lifing

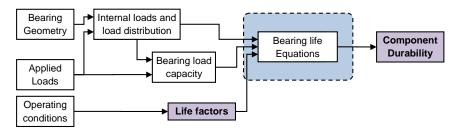


Figure 3. Approach to usage-based bearing lifing used by AVDPIP

4. HEALTH BASED PROGNOSTICS

The health-based prognostics approach involves utilizing the assessed health or diagnostic fault classifier output to predict evolution of a component fault. Feature trending or physics-of-failure based prediction may then be used. Incipient fault detection and diagnostic isolation is absolutely necessary, and thus the health based prognostic system cannot operate until a fault is detected. The AVDPIP program uses Particle Filters to perform feature trend predictions (Zhang et al., 2008). Particle filtering is an application of Bayesian state estimation that calculates an a posteriori probability density function (PDF) of a state of a system based on a priori observations or measurements. If the calculation of the future state of the system is extended in multiple steps with the use of a model, the particle filtering algorithm can perform long term predictions. In this case, the system observations are initially used to build a PDF of the "present" or "current" system condition, as illustrated conceptually in Figure 4.

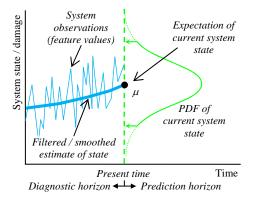


Figure 4. Determination of the state of a system as a PDF based on feature values

This PDF is then sampled into "particles" representative of potential system states with individual weights. Using the model, the prognostic algorithm simulates the progression of the weights in time to do a prediction of possible future system states, as illustrated in Figure 5.

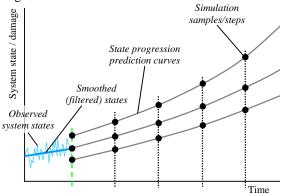


Figure 5. System state prediction and progression curves

Just as with the initial state, future states of the system can be represented by PDFs. Once the progression of the system state has been determined, the algorithm can be used to predict the time required for the system to reach a condition of interest, such as a need for maintenance. The condition predicted is represented by "prediction threshold" line. Because there is uncertainty in the future system states (as represented by the different state progression curves), there is also uncertainty in the predicted time to reach the threshold. This uncertainty in time is represented also by a PDF, referred to as the "time-to-threshold" (TTT) PDF. The definition of prognostic confidence is tied to how the area of the TTT PDF is divided. To determine the minimum time remaining to reach the prediction threshold, called the "just-in-time" point, a confidence specification is required. Figure 6 illustrates how a 95% prediction confidence is used to determine the just-in-

time point. The AVDPIP software suite implements the processes and algorithms described above.

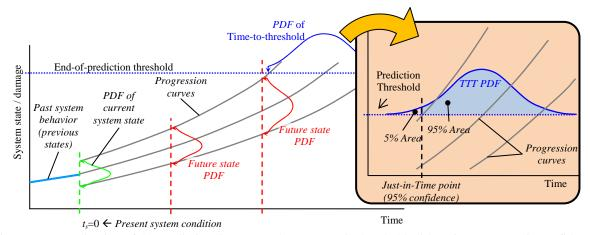


Figure 6. Determination of the prediction time to reach a prognostic threshold with a given prognostic confidence (the inlay box provides an example using 95% confidence)

5. THE AVDPIP SOFTWARE SUITE

The AVDPIP software uses the AVDPIP architecture to integrate data pre- and post-processing with diagnostic and prognostic operations. The launch pad of the suite is the AVDPIP DirectorTM application, which provides a link to the major functional modules, as illustrated in Figure 7. The modules are described in Table 3. Development of some components of the AVDPIP software suite is presently ongoing, but the application is generally functional. This section presents current capabilities and discusses intended additions.

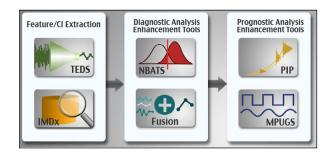


Figure 7. The AVDPIP DirectorTM screen provides a link to the modules of the AVDPIP software suite.

Table 3. Functional software modules of the AVDPIP software suite.

Module name	Primary purpose	Description
TEDS™: Toolkit for	Data validation	Sensor validation, raw sensor data enhancement and
Enhanced Diagnostics	and feature	preprocessing, and extraction of features (condition indicators)
	extraction	from vibration signals
IMDx [™] : Integrated	Feature exporting	Exporting of condition indicators from Army HUMS databases
Mechanical Diagnostics		into AVDPIP databases
Database Export Tool		
NBATS [™] : Normalization,	Statistical analysis	Analysis of feature value distributions, normalization of data,
Baselining and		and determination of optimal detection thresholds
Thresholding Software		
Fusion Module	Sensor and	Fusion of sensory data to decrease effects of noise and increase
	Feature Fusion	detectability of faults, and fusion of feature data into "meta-
		features" to improve classification and trending operations
MPUGS TM : Mission	Usage profile	Definition/creation of usage / loading / mission profiles driving
Profile Usage Generation	definition	wear and degradation rates in operational components
and Simulation		
PIP [™] : Prognostics	Diagnosis and	Analysis and determination of the progressing condition of a
Improvement Program	prognosis	component using data from TEDS, IMDx, NBATS, Fusion
		module and MPUGS, as well as different diagnostic and
		prognostic algorithms.

TEDS: The TEDS tool performs advanced data processing and signal conditioning techniques aimed at providing enhanced diagnostic evidence for improved air vehicle diagnostics and prognostics. The tool utilizes such modules as:

- The ImpactEnergy™ shock pulse amplification software, which uses a multi-step signal processing routine prior to feature extraction that increases the visibility of shock-pulse events indicative of specific bearing faults, thus uncovering frequency spectrum peaks that are otherwise hidden in the broadband spectrum, and allowing for detection of faults in their incipient state (Sheldon et al., 2007; Byington et al., 2006a)
- The ABS™ (Automated Band Selection) software, which maximizes fault detection capabilities by using techniques to identify the best regions of the broadband spectrum to perform more effective fault frequency demodulation (potential resonances) for bearing vibration feature/CI extraction
- The FirstCheckTM software for real-time sensor validation, which uses time and frequency domain methods to detect various potential sensor faults including faulty connections, loose accelerometer mounts, and damaged accelerometer elements

TEDS allows a user to control how the analysis algorithms will be applied to raw vibration data files to extract feature values. It uses a robust database structure allowing to catalog data from different data sources (aircraft platforms), vehicle components, and sensors. Detailed meta-data (descriptive information) and date/time information is included in the catalogs. Feature extraction can be performed on data subsets selected by the user and saved the options for a given extraction saved into "analysis" files that allow for repeated, comparable extractions over different data sets. Analysis options include the selection of feature extraction algorithms, sensor validation, and vibration data filters among other advanced processing options. Additionally, TEDS is prepared to perform near realtime analysis on data that is streamed continually, opening the possibility to realize condition monitoring of operating assets.

IMDx: The Integrated Mechanical Diagnostics Database Exporting Tool (IMDx) is designed to extract Condition Indicators from the Army's Integrated Mechanical Diagnostics (IMD) database for performing diagnostic/prognostic analyses with the PIP software (see below) but using condition indicators that the Army systems already generate. IMDx allows a user to export data for individual aircraft (catalogued in groups of aircraft platforms), individual flight regimes, and specific aircraft components and sensors.

NBATSTM **and Fusion module**: these tools are still under development, and will provide feature preprocessing and post-processing algorithms to enhance the performance of diagnostic and prognostic analysis on series of feature values for groups or individual aircraft. The tools will include a variety tools for:

- Feature data normalization and rescaling to allow for more effective analysis of data across fleets, operating conditions and flight regimes.
- Definition and analysis of baseline distributions of feature values for different fleets, aircraft, operating conditions, flight regimes, etc.
- Design of optimal detection and prediction thresholds to enhance diagnostic/prognostic performance.
- Fusion at the sensor level, combining vibration signals of multiple sensors to decrease the effects of random noise and increase visibility of subtle signs of a fault (Byington et al., 2008b)
- Fusion of feature series into meta-features that maximize fault class separation, increase fault detection confidence, and exhibit improved monotonicity and correlation with fault conditions.

MPUGS: MPUGS is a tool for generating/assembling mission or usage profiles for Army helicopters. The tool can generate a set of loads on components for a usage pattern that an analyst specifies. The load sets can be representative of known past operation of a given aircraft (i.e., cataloguing missions already flown and the corresponding operating conditions experienced by the asset) or sets of expected/planned missions that aircraft are expected to undergo. The definition of expected/planned missions can be used to perform prognostic analyses and what-if-scenario simulations accurately. MPUGS allows an analyst to store load profiles into files that are readable and ready for use by the prognostic algorithms (PIP tool).

PIP: The Prognostics Improvement Program software application is used to perform diagnostic and prognostic assessments of the health of a given aircraft component based on feature values extracted from sensory data and on usage and maintenance information as specified by a user. The feature values are obtained from the AVDPIP database, which contain feature data as generated by the TEDS, IMDx, NBATS and Fusion modules. Figure 8 illustrates how PIP displays feature values generated by TEDS. The usage information can be made available to PIP using the MPUGS tool. Known maintenance events can also be specified by the user to define maintenance actions that have a potential impact in the life of a component that is to be analyzed. Figure 9 shows some of these options in one of the PIP screen interfaces.

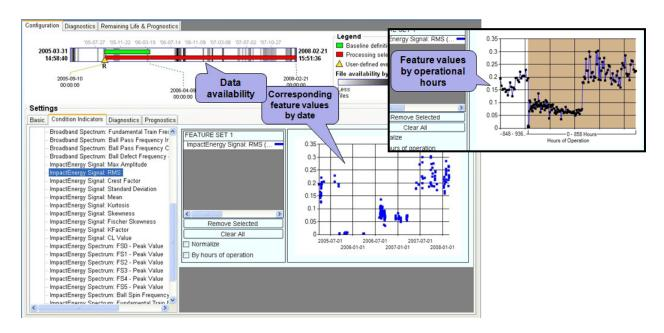


Figure 8. Feature value plots in the PIP tool.

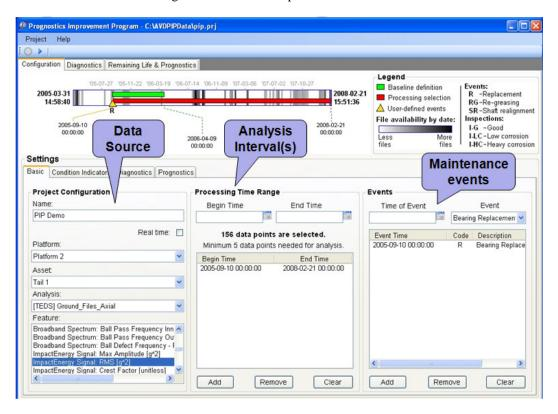


Figure 9. Basic options for setting up an analysis in the PIP tool.

Similarly to the TEDS tool, PIP is intended to potentially perform near real-time processing with feature data to monitor assets during operation. PIP is capable of using two different diagnostic algorithms to perform feature value analyses. The results of the two

algorithms can be fused using different techniques according to the user specifications. The diagnostic algorithms include an Anomaly Detector (Zhang et al., 2008) and the traditional threshold-based detection process, which is currently in use by the Army. The

Anomaly Detection technique compares a predefined baseline distribution of feature values (fixed) with a distribution of "current" feature values (changing as more data is processed). The baseline distribution can be defined by the user directly in PIP or determined using NBATS. False alarm rate, probability of detection, and other diagnostic settings can be configured for a given analysis. Two thresholds are utilized in diagnostic operations: a warning threshold (or "yellow" condition) and an alarm threshold (or The traditional "red" condition). thresholding diagnostic technique uses predefined warning and alarm thresholds (for the "yellow" and "red" conditions, respectively), which can be specified by the user or potentially generated by an NBATS analysis.

PIP allows for the use of both of usage-based and health-based prognostics. The usage-based approach to prognostics uses three types of loading profiles to define how an asset is used:

- Past usage: These are the missions or load profiles that a component is assumed or known to have undergone from the start of a prognostic analysis up to the "current" processing time. The "current" time is continually updated as the analysis progresses and more data is processed. This time horizon represents loading that the component has already experienced.
- Future loading (immediate): this mission is used by the prognostic algorithms only once, starting at the "current" time. This time horizon represents loading that the asset will undergo imminently.
- Future loading (extended): this mission is run for as many times as needed until the prognostic simulation reaches a critical or failure condition, starting right after the immediate future mission. Multiple uses of the extended future loading are needed to allow the prognostic algorithms to determine the time at which a component fails or needs maintenance.

The health-based prognostic algorithm is run by PIP only after a fault is detected by the fusion of the Anomaly Detection and Traditional Thresholding diagnostic algorithms. The health-based prognostic extends the trend of a feature progression being analyzed by using a degradation progression model and predicts times of needed maintenance actions based on when the predicted feature trend reaches an "end-of-life" condition as specified by the user. Some configuration parameters of PIP for both of the health-based and usage-based prognostic algorithms are shown in Figure 10.

When PIP performs an analysis, it returns diagnostic and prognostic results. For diagnostics, PIP displays a series of results as illustrated in Figure 11. The results include feature value graphs and normalized PDF plots of system conditions, as well as a series of system health indicators in the form of traffic lights displaying either of a green, yellow or red condition.

The health indicator traffic lights provide the final result for the diagnostic and prognostic processes, after the fusion of available evidence and following the settings specified by the user or analyst. As feature data is processed, diagnostic and prognostic results are updated. Figure 12 shows an example of fault detection by the anomaly detection algorithm.

The prognostics results screen of PIP displays usage-based and health-based prognosis assessments separately, as illustrated in Figure 13. The 'PDF of Time to Maintenance' histogram shows the normalized probability density of the expected time (in hours) at which point maintenance action will be required. The histogram provides a more detailed view of the information conveyed by the intersection of the predicted damage progression curves (lower, expected, and upper bounds) with the maintenance threshold (horizontal red line).

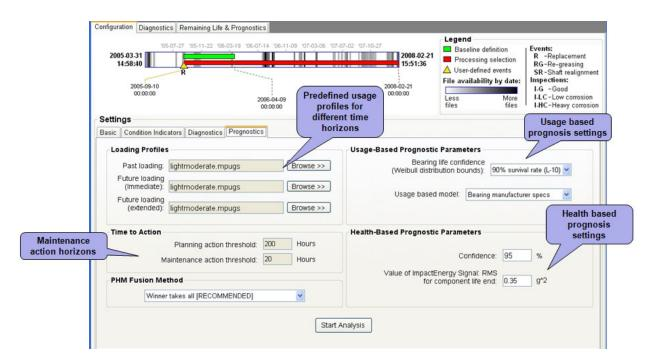


Figure 10. Prognostic configuration options of the PIP tool.

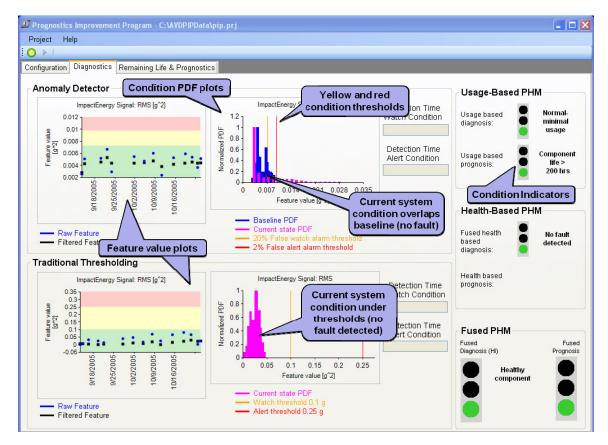


Figure 11. PIP diagnostics results screen (before fault detection)



Figure 12. PIP diagnostics results screen (after fault detection)

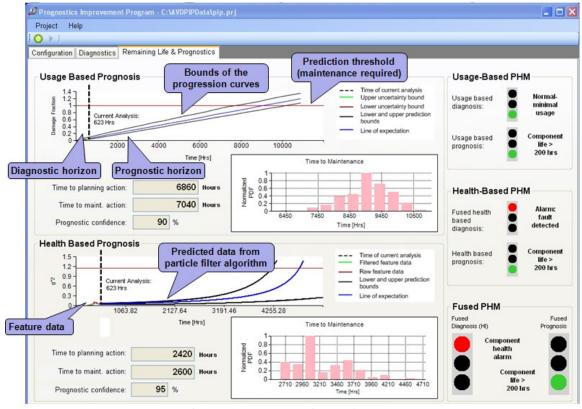


Figure 13. PIP prognostics results screen

6. PROGNOSTIC VALIDATION

Because appropriate validation of fault detection techniques is an ever important aspect of engine and drive train monitoring technologies, (Byington et al., 2006b) fleet data and seeded fault tests are being used to demonstrate and validate the ability of the diagnostic enhancement and prognostic software modules to detect component faults early and accurately, as well as predict the rate of wear or damage progression. Early fault detection and failure/wear prediction methods are used to determine safe times for performing maintenance actions (planning and servicing) on an aircraft component. The example platform providing validation data is a bearing used by the oil cooling subsystem of the H-60 series of helicopters deployed by the U.S. Army (Smith et al., 2009). The software modules allow for performing a thorough analysis of the durability and behavior of failing oil cooler bearings, as well as adjusting and comparing the performance of a set of diagnostic enhancement and prognostic methods for realizing a reliable monitoring system. Case studies are being performed to compare diagnostic and prognostic results to ground truth data sets and known cases of fault in the helicopter fleet. Prognostic validation of these cases is planned separately for the usage based and health based prognostic algorithms. The following approach has been proposed for each.

6.1 Health based prognostics validation

To evaluate the accuracy of a health based prognostic assessment, it is necessary to utilize components that have experienced a fault and remain in operation so that the fault progresses. This is necessary because the health based prognosis algorithm initiates operation once a fault is detected in its early stages, and proceeds to make predictions for a time when the fault will reach a more severe condition of interest with progressed damage. Hence, the following procedure can be used for validation of the predictions of times to reach the progressed damage condition:

- The health based prognostic algorithm activates upon initial detection of a fault by the diagnostic system, which corresponds to the crossing of a yellow condition threshold.
- 2) The health based prognostic algorithm is configured to continually predict or estimate the operational time it will take for the system to reach the red condition threshold (time of required maintenance action).
- As the system continues to operate, the time prognosis is automatically updated by the prognosis algorithm, so that the prognosis

- performance curve can be generated, as illustrated in Figure 14.
- 4) Once the system reaches the red condition, the damaged component is retired. The performance of the prognostic algorithm can be evaluated on the resulting prognosis performance curves: just-intime line and expectation line.

Clearly, this approach is applicable to both of seeded fault testing and known cases of faults with fleet data.

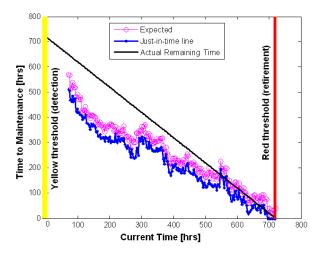


Figure 14. Proposed path to health based prognostics validation

6.2 Usage based prognostics validation

Because usage based prognosis focuses on assessing durability of components with regards to their expected design life (even if with the use of life modification factors for certain potentially harsh operating conditions), to evaluate the accuracy of a usage based prognostic assessment it is necessary to utilize components that have not experienced an unexpected or uncharacterized fault. Furthermore, the components must typically remain operational: (1) under known conditions so that the component life models can make a valid assessment of component degradation for the corresponding operating conditions, and (2) until the end of the design life of the component is reached. Generally speaking, this last requirement may be needed because the end of the design life of a component might be the only "verifiable" condition or event in the internal degradation process (operational wear) of a component, unless partial degradation of the component can be accurately quantified at any point during its operational lifetime. For example, when estimating the operational life of a bearing, it is not generally possible to reliably measure the amount of damage it has accumulated at some point in time as a percentage of its total design life. If one intends to

compare the durability of a bearing against a calculated life (design life estimate), the bearing must necessarily operate until it completely consumes its life, or else a measurement of the bearing durability will not be available for comparison with the calculated durability.

Unfortunately, running a system component until its end of life is reached is generally not feasible in operational systems and equipment. For example, we cannot keep operating a bearing in a helicopter until the bearing fails for purposes of validating a usage-based bearing-life prognosis algorithm. Nevertheless, this run-to-failure scenario may be attained in certain test platforms. For example, one may use an appropriate test rig that can support run-to-failure tests of bearings.

Hence, under these conditions and *for components in real world service* (as opposed to testing), it is generally more difficult to validate the performance of a usage based prognostic assessment of a component's end-of-life than the performance of health-based prognostics. Nonetheless, using a combination of real world service time followed by run-to-failure testing, it may be possible to compare durability calculations to actual component lengths-of-service. The following procedure is thus proposed for validation of usage based component life predictions:

- 1) A component (e.g., a bearing) is retired from service in operational (non-test) equipment before its design life is consumed (e.g., service time limit is reached); there may be no obvious damage or wear present in the component.
- 2) No unexpected or out-of-design damage or wear is detectable in the retired component. Furthermore, the approximate loading / stressing / mission / usage profile experienced by the component throughout its service life is known.
- The component is installed in suitable test equipment and run until failure (end of design life) with a predetermined, known loading profile (controlled usage).
- 4) Using necessary adjustments, the in-service and intest times are added to determine the actual total durability/life of the component.
- 5) Using necessary adjustments, the "predicted" or modeled durability of the component is calculated as follows:
 - a. Use the in-service loads and the in-service time with the component life model to calculate the percent of life consumed during the in-service period.
 - b. Use the in-test loads to calculate the time needed to consume the life of the component that was not consumed during the in-service time.

- c. The addition of this calculated time with the in-service time provides the "predicted" component durability.
- 6) The performance of the usage based prognostic algorithm can be evaluated by comparing the "predicted" component durability (step 5.c) to the actual component life (step 4).

7. CONCLUSION

This paper describes an integrated software architecture developed to support helicopter drive train component diagnostics and prognostics but generally applicable to a wide variety of complex systems. Implementation of the software into modular components has been part of a collaborative program spanning more than 30 months and an upside of this effort is the completion of initial versions of the various software modules and their demonstrated integrated operation, which is an important undertaking not often seen in the PHM/CBM arena. The effort demonstrates that it is possible to build comprehensive tools for enhanced, state-of-theart diagnostics and prognostics. However, the effort also demonstrates that validation of operation of such type of complex developments is an undertaking on its own. Originally, the development team envisioned utilizing extensive fleet data from the Army fleet of helicopters so as to validate the data processing, feature analysis, diagnostics and prognostics algorithms developed. However, finding sufficient data with welldescribed fault cases and cases of fault progression (for prognostic validation) was always a challenge. In the end, the team had to supplement some of these data gaps with seeded fault test data. Even so, validation of the software is not complete, because we cannot assume that data from a seeded fault test setup is sufficiently representative of an aircraft setting. As mentioned in the paper, this is a challenge that is common in the implementation of CBM systems in general. Hence, a key development of the AVDPIP program is the validation methodology proposed in the latter section of this paper. The AVDPIP program has reached its concluding activities, but the team will continue to interact with the U.S. Army to support their efforts to improve diagnostic performance and implement prognostic capabilities for aircraft component CBM. Future efforts are likely to make use of the validation methodology proposed, and the team believes that this methodology may also serve as a source of good reference for the implementation and validation of diagnostic and prognostic algorithms for a variety of engineering systems.

ACKNOWLEDGMENTS

This work has been partially supported with a cooperative agreement by the U.S. Army Research

Laboratory under contract number W911NF-07-2-0075. The authors would like to thank ARL technical points of contact, including Dr. Romeo del Rosario, as well as Army AED personnel and contractor representatives from organizations supporting the Army Utility (Black Hawk) Program Manager, including Mr. Daniel Wade, Mr. Daniel Suggs, Mr. Don Estes, Mr. Carlos Rivera, Dr. Jon Keller, Mr. Jeremy Branning and Dr. Robert Vaughan. This work has also benefitted greatly from consultations with other Army Research Laboratory and NASA Glenn researchers, including: Dr. Timothy Krantz, Mr. Brian Dykas, Mr. Harry Decker, Mr. David Lewicki, Dr. Hiralal Khatri, and Mr. Ken Ranney.

REFERENCES

- Branhof, R.W., Grabill, P., Grant, L., and Keller, J.A. "Application of Automated Rotor Smoothing Using Continuous Vibration Measurements". American Helicopter Society 61st annual forum, Grapevine, Texas, June 1–3, 2005.
- Byington, Orsagh, Kallappa, Sheldon, DeChristopher, Amin, and Hines, "Recent Case Studies in Bearing Fault Detection and Prognosis," IEEE Aerospace Conference, Big Sky, MT, March 2006a.
- Byington, Orsagh, Sheldon, Kallappa, DeChristopher, Amin, "Verification and Validation of Incipient Fault Detection Techniques for Engines and Drivetrains," 60th Meeting of the Society for MFPT, April 2006b.
- Byington, C. S., Smith, M. J., and Kalgren, P. W., "Improving Diagnostic Isolation in Drivetrain Components: A Swashplate Bearing Example," 5th DSTO International Conference on Health and Usage Monitoring (HUMS), Melbourne, Australia, March 20-22, 2007.
- Byington, C.S., Watson, M.J., Amin, S.R., and Begin, M., "False Alarm Mitigation of Vibration Diagnostic Systems," IEEE Aerospace 2008, Big Sky, MT, March 1-8, 2008a.
- Byington, C.S., Watson, M.J., Lee, H., and Hollins, M., "Sensor-Level Fusion to Enhance Health and Usage Monitoring Systems," AHS 64th Annual Forum and Technology Display, Montreal, Canada, April 29 May 1, 2008b.
- Dora, R., Wright, J., Hess, R., and Boydstun, B. "Utility of the IMD HUMS in an Operational Setting on the UH-60L Blackhawk". American

- Helicopter Society 60th annual forum, Baltimore, Maryland, May 7–10, 2004.
- Patrick, R., Smith, M.J., Zhang, B., Byington, C.S., Vachtsevanos, G.J., and Del Rosario, R., "Diagnostic Enhancements for Air Vehicle HUMS to Increase Prognostic System Effectiveness". IEEEAC paper #1608, IEEE, 2009
- Sheldon, J. S., Klenke, C., and Byington, C. S., "Detection of Incipient Bearing Faults in a Helicopter Gas Turbine Engine," AHS 63rd Annual Forum and Technology Display, Virginia Beach, VA, May 1-3, 2007.
- Smith, M.J., Zhang, B., Patrick, R., Byington, C.S., Vachtsevanos, G.J., Del Rosario, R., Wade, D.R., and Suggs, D.T.; "Combination of Fusion and Preprocessing Techniques to Enhance Air Vehicle HUMS". Sixth DSTO International Conference on Health & Usage Monitoring, 2009.
- Watson, M. J., Sheldon, J. S., Amin, S. R., Lee, H., Byington, C. S., and Begin, M., "A Comprehensive High Frequency Vibration Monitoring System for Incipient Fault Detection and Isolation of Gears, Bearings and Shafts/Couplings in Turbine Engines and Accessories," Proceedings of ASME Turbo Expo 2007: Power for Land, Sea and Air, Montreal, Canada, May 14-17, 2007.
- Zakrajsek, J.J., Dempsey, P.J., et al. "Rotorcraft Health Management Issues and Challenges". NASA report TM—2006-214022. February, 2006.
- Zhang, B., Sconyers, C., Byington, C.S., Patrick, R., Orchard, M.E., and Vachtsevanos, G.J. "Anomaly Detection: A Robust Approach to Detection of Unanticipated Faults". International Conference on Prognostics and Health Management, Denver, Colorado, October 6-9, 2008.